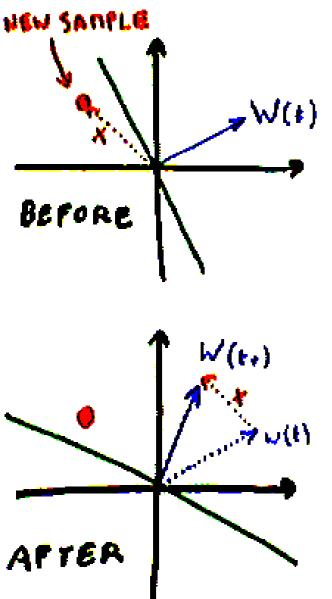
MACHINE LEARNING AND PATTERN RECOGNITION Srping 2005, Lecture 2a: Linear Learning

> Yann LeCun The Courant Institute, New York University http://yann.lecun.com



We have a **training set** S consisting of P input-output

pairs:
$$S = (X^1, y^1), (X^2, y^2), \dots, (X^P, y^P).$$

- A very simple algorithm:
- show each sample in sequence repetitively
- if the output is correct: do nothing

- if the output is -1 and the desired output +1: increase the weights whose inputs are positive, decrease the weights whose inputs are negative.

- if the output is +1 and the desired output -1: decrease the weights whose inputs are positive, increase the weights whose inputs are negative.

More formally, for sample *p*:

$$w_i(t+1) = w_i(t) + (y_i^p - f(W'X^p))x_i^p$$

This simple algorithm is called the Perceptron learning procedure (Rosenblatt 1957). **Theorem:** If the classes are linearly separable (i.e. separable by a hyperplane), then the Perceptron procedure will converge to a solution in a finite number of steps. **Proof:** Let's denote by W^* a normalized vector in the direction of a solution. Suppose all X are within a ball of radius R. Without loss of generality, we replace all X^p whose y^p is -1 by $-X^p$, and set all y^p to 1. Let us now define the margin $M = min_p W^* X^p$. Each time there is an error, $W.W^*$ increases by at least $X.W^* \ge M$. This means $W_{final}.W^* \ge NM$ where N is the total number of weight updates (total number of errors). But, the change in square magnitude of W is bounded by the square magnitude of the current sample X^p , which is itself bounded by R^2 . Therefore, $|W_{final}|^2 \le NR^2$. combining the two inequalities $W_{final}.W^* \ge NM$ and $|W_{final}| \le \sqrt{NR}$, we have

$$W_{final}.W^*/|W_{final}| \ge \sqrt{(N)}M/R$$

. Since the left hand side is upper bounded by 1, we deduce

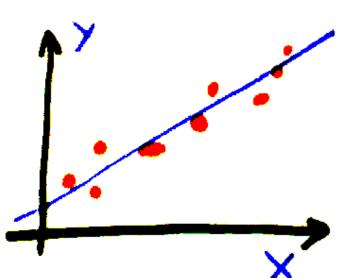
$$N \le R^2/M^2$$

The perceptron learning procedure can learn a linear decision surface, **if such a surface exists** that separates the two classes. If no perfect solution exists, the perceptron procedure will keep wobbling around.

What class of problems is **Linearly Separable**, and learnable by a Perceptron? There are many interesting applications where the data can be represented in a way that makes the classes (nearly) linearly separable: e.g. text classification using "bag of words" representations (e.g. for spam filtering).

Unfortunately, the really interesting applications are generally not linearly separable. This is why most people abandonned the field between the late 60's and the early 80's. We will come back to the linear separability problem later.

Regression, Mean Squared Error



Regression or function approximation is finding a function that approximates a set of samples as well as possible.

Classic example: linear regression. We are given a **training set** S of input/output pairs $S = \{(X^1, y^1), (X^2, y^2)..., (X^P, y^P)\}$, and we must find the parameters of a linear function that best predicts the y's from the X's in the least square sense. In other words, we must find the parameter W that minimizes the quadratic **loss function** $\mathcal{L}(W, S)$:

$$\mathcal{L}(W, \mathcal{S}) = \frac{1}{P} \sum_{i=1}^{P} L(W, y^i, X^i)$$

where the **per-sample loss function** $L(W, y^i, X^i)$ is defined as:

$$L(W, y^{i}, X^{i}) = \frac{1}{2}(y^{i} - W'X^{i})^{2}$$

Y. LeCun: Machine Learning and Pattern Recognition – p. 5/1

Regression: Solution

$$\mathcal{L}(W) = \frac{1}{P} \sum_{i=1}^{P} \frac{1}{2} (y^{i} - W'X^{i})^{2}$$

$$1 \sum_{i=1}^{P} \frac{1}{2} (y^{i} - W'X^{i})^{2}$$

$$W^* = \operatorname{argmin}_W \mathcal{L}(W) = \operatorname{argmin}_W \frac{1}{P} \sum_{i=1}^{I} \frac{1}{2} (y^i - W'X^i)^2$$

At the solution, W satisfies the extremality condition:

$$\frac{d\mathcal{L}(W)}{dW} = 0$$
$$\frac{d\left[\frac{1}{P}\sum_{i=1}^{P}\frac{1}{2}(y^{i} - W'X^{i})^{2}\right]}{dW} = 0$$
$$\sum_{i=1}^{P}\frac{d\left[\frac{1}{2}(y^{i} - W'X^{i})^{2}\right]}{dW} = 0$$

Y. LeCun: Machine Learning and Pattern Recognition – p. 6/1

A digression on multivariate calculus

- W: a vector of dimension N. W' denotes the transpose of W, i.e. if W is $N \times 1$ (column vector), W' is $1 \times N$ (line vector).
- F(W): a multivariate scalar-valued function (an N-dimensional surface in an N+1 dimensional space).

$$\frac{dF(W)}{dW} = \left[\frac{\partial F(W)}{\partial w_1}, \frac{\partial F(W)}{\partial w_2}, \dots, \frac{\partial F(W)}{\partial w_N}\right]$$

is the gradient of F(W) with respect to W (it's a line vector).

- The gradient of a function that maps N-dim vectors scalars is a $1 \times N$ line vector.
- example 1: linear function: F(W) = W'X where X is an N-dim vector: $\frac{d(W'X)}{dW} = X'$
- example 2: quadratic function $F(W) = (y W'X)^2$ where y is a scalar: $\frac{d(y - W'X)^2}{dW} = -2(y - W'X)X'.$

Regression: Solution

The gradient of $\mathcal{L}(W)$ is:

$$\frac{d\mathcal{L}(W)}{dW} = \sum_{i=1}^{P} \frac{d\left[\frac{1}{2}(y^{i} - W'X^{i})^{2}\right]}{dW} = \sum_{i=1}^{P} -(y^{i} - W'X^{i})X^{i'}$$

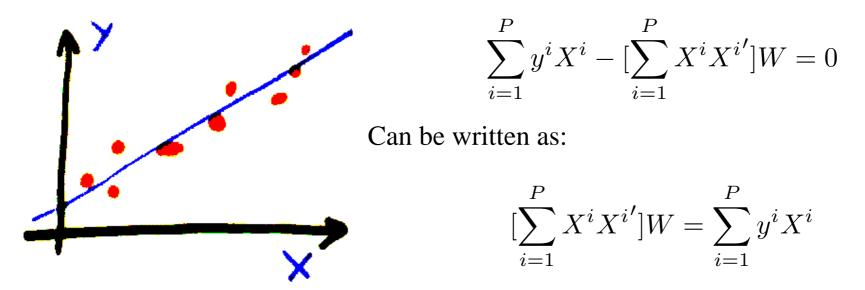
The extremality condition becomes:

$$\frac{1}{P}\sum_{i=1}^{P} -(y^{i} - W'X^{i})X^{i'} = 0$$

Which we can rewrite as:

$$\left[\sum_{i=1}^{P} y^{i} X^{i}\right] - \left[\sum_{i=1}^{P} X^{i} X^{i'}\right] W = 0$$

Regression: Direct Solution



This is a linear system that can be solved with a number of traditional numerical methods (although it may be ill-conditioned or singular).

If the covariance matrix $A = \sum_{i=1}^{P} X^{i} X^{i'}$ is non singular, the solution is:

$$W^* = \left[\sum_{i=1}^{P} X^i X^{i'}\right]^{-1} \sum_{i=1}^{P} y^i X^i$$

Gradient-based minimization: $W(t+1) = W(t) - \eta \frac{d\mathcal{L}(W)}{dW}$

where η is a well chosen coefficient (often a scalar, sometimes diagonal matrix with positive entries, occasionally a full symmetric positive definite matrix). The *k*-th component of the gradient of the quadratic loss $\mathcal{L}(W)$ is:

$$\frac{\partial \mathcal{L}(W)}{\partial w_k} = \sum_{i=1}^P -(y^i - W(t)'X^i)x_k^i$$

If η is a scalar or a diagonal matrix, we can write the udpate equation for a single component of W: $w_k(t+1) = w_k(t) + \eta \sum_{i=1}^{P} (y^i - W(t)'X^i)x_k^i$ This update rules converges for well-chosen, small-enough values of η (more on this later). **Online gradient descent, aka Stochastic Gradient:**

$$W(t+1) = W(t) - \eta \frac{d(W, Y^i, X^i)}{dW}$$

$$w_k(t+1) = w_k(t) + \eta(t)(y^i - W(t)'X^i)x_k^i$$

No sum! The average gradient is replaced by its instantaneous value. This is called **stochastic gradient descent**. In many practical situation it is **enormously faster** than batch gradient.

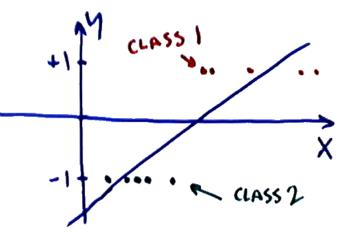
But the convergence analysis of this method is very tricky.

One condition for convergence is that $\eta(t)$ must be decreased according to a schedule such that $\sum_t \eta(t)^2$ converges while $\sum_t \eta(t)$ diverges.

One possible such sequence is $\eta(t) = \eta_0/t$.

We can also use second-order methods, but we will keep that for later.

Least Mean Squared Error for Classification



We can use the Mean Squared Error criterion with a linear regressor to perform classification (although this is clearly suboptimal).

We compute a **linear discriminant function** G(W, X) = W'X and compare it to a threshold T. If G(W, X) is larger than T, we classify X in class 1, if it is smaller than T, we classify X n class 2.

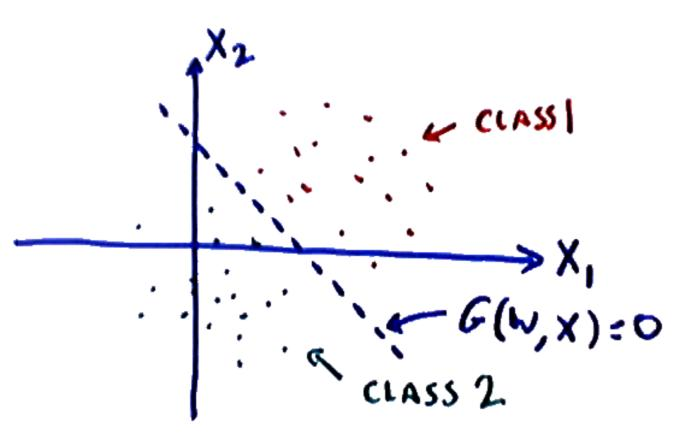
• To compute W, we simply minimize the quadratic loss function

$$\mathcal{L}(W) = \frac{1}{P} \sum_{i=1}^{P} \frac{1}{2} (y^{i} - W'X^{i})^{2}$$

where $y^i = +1$ if training sample X^i is of class 1 and $y^i = -1$ if training sample X^i is of class 2.

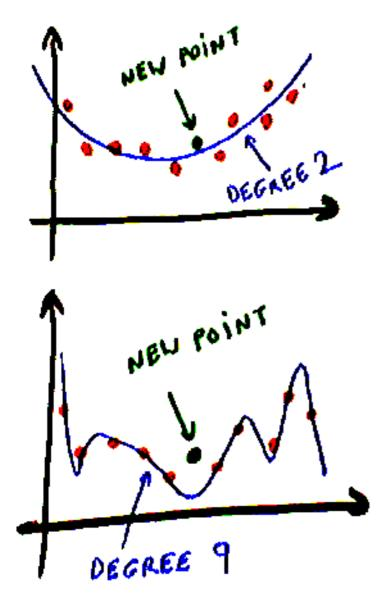
This is called the Adaline algorithm (Widrow-Hoff 1960).

Linear Classifiers



In multiple dimensions, the linear discriminant function G(W, X) = W'X partitions the space into two half-spaces separated by a hyperplane.

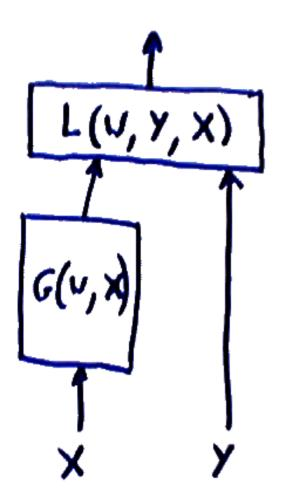
A Richer Class of Functions



What if we know that the process that generated our samples is non linear? We can use a richer **family of functions**, e.g. polynomials, sum of trigonometric functions....

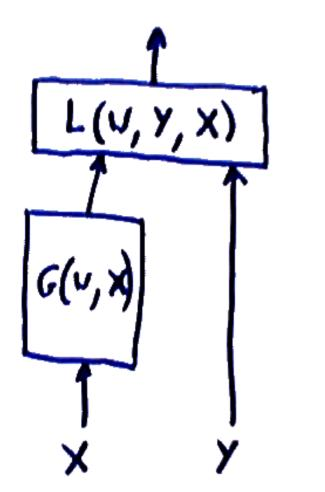
PROBLEM: if the family of functions is too rich, we run the risk of **overfi tting** the data. If the family is too restrictive we run the risk of not being able to approximate the training data very well. **QUESTIONS**: How can we choose the richness of the family of functions? Can we predict the performance on new data as a function of the training error and the richness of the family of functions? Simply minimizing the training error may not give us a solution that will do well on new data.

Learning as Function Estimation



- pick a machine G(W, X) parameterized by W. It can be complicated and non-linear, but it better be differentiable with respect to W.
- **pick a per-sample loss function** L(Y, G(W, X)).
- pick a training set $\mathcal{S} = (X^1, Y^1), (X^2, Y^2), \dots (X^P, Y^P).$
- find the W that minimizes $\mathcal{L}(W, \mathcal{S}) = \frac{1}{P} \sum_{i} L(Y^{i}, G(W, X^{i}))$

Learning as Function Estimation (continued)



If $L(Y^i, G(W, X^i))$ is differentiable with respect to W, use a gradient-based minimization technique:

$$W \leftarrow W - \eta \frac{\partial \mathcal{L}(W)}{\partial W}$$

or use a stochastic gradient minimization technique:

$$W \leftarrow W - \eta \frac{\partial L(Y^i, G(W, X^i))}{\partial W}$$